



LAXIP-0002-52022 May 2022

**Illustrated Parts List** 



# SEARCH LOCATE ORDER TRACK SIMPLIFIED.



## DanaAftermarket.com





### It's never been easier to do business with Dana.

You've spoken. We've listened. Easily access the genuine Spicer parts information you need to succeed. Search by part number, product type, product line, keywords, and year-make-model. Place and track your orders. It's all here to help streamline your operations and grow your business. Experience the new one-stop solution from Spicer today!





Proud spansor of the Bronco Off-Roadeo.

# Exclusively from Dana Performance Axle Technology for the Ford® Bronco®



### Upgraded Axles for Unmatched Performance

Dana has been an integral part of the iconic Bronco since the beginning, with every generation of Bronco riding on robust Dana axles, Today, Broncos roll off the assembly line ready to take on almost anything with Dana 44" or Dana 35" AdvanTEK® Front-Drive Unit axles and Dana 44" AdvanTEK® rear solid axles. And if you're ready to make the ultimate upgrade for extreme off-roading, choose the unrivaled Ultimate Dana 44™ AdvanTEK® Front-Drive Unit axle or the Ultimate Dana 60th Semi-Float Axle. On the highway or off-road, you can trust Dana axles to support and enhance the tough, capable Bronco.











### Dana 35 AdvanTEK and Dana 44 AdvanTEK Front-Drive Unit Axles

Front-Drive Unit (FDU) axles from Dana feature a clamshell design to minimize packaging space and allow for a 4.70 maximum gear ratio. A plug-in half shaft connection provides ease of assembly and service, and an aluminum tube offers reduced weight. AdvanTEK® technology delivers strength and power.



# Original' Equipment





### Dana 44™ AdvanTEK® Rear Axle

AdvanTEK<sup>®</sup> axles offer excellent efficiency and durability. The semi-float wheel end features a strong, lightweight design with a tapered roller wheel bearing. You get best-in-class noise, vibration, and harshness (NVH) performance with greater power density: a wider face-width creates a stronger gear in a smaller package.





Only genuine Spicer® AdvanTEK® ring and pinion gears give Bronco enthusiasts the ability to handle even the most extreme off-road conditions. The Spicer gearing used in today's Dana 44™ AdvanTEK® axles have a smaller, more durable 220mm ring gear.



### The Ultimate Dana 44™ AdvanTEK® Front-Drive Unit Axle Technology

Built with Dana-designed center housing that accommodates deeper gear ratios, this axle delivers improved strength for off-road performance with 32-spline differential side gears and a solid axle tube. It's fully loaded and ready to install right out of the crate, saving you money—and getting you out on the trail quicker.





# The Ultimate Dana 60<sup>™</sup> Semi-Float Rear Axle Technology

For a direct-fit solution, Dana now offers the Ultimate Dana 60° Semi-Float Axle. Upgrade from a stock semi-float and get all the benefits of the celebrated Ultimate Dana 60° axle—like Spicer chromoly steel axle shafts, a nodular iron diff cover, heavy-duty brackets, and more—while reusing your existing wheels.

For more information on these and other Bronco driveline products, please visit SpicerParts.com/Bronco.



### Spicer Extreme<sup>™</sup> Half Shafts

Gain a significant increase in strength and performance with the material upgrades and design improvements featured on Spicer Extreme" half shafts. The high-quality coating provides superior corrosion protection and a clean look, and precision engineering makes installation a breeze.



# THIS AIN'T OUR FIRST RODEO...

Just as the Ford® Bronco® is a leader among trucks, Dana is the leader in OE and aftermarket auto parts manufacturers.

Rugged, dependable Dana axles have been there through the decades as the Bronco earned awards

and a loyal customer following.



<sup>\*</sup>Twin-Traction Beam (TTB) is an independent suspension system for front drive axies in four-wheel drive Ford F-Series trucks and sport utility vehicles.

Branco is a registered trademark of the Food Motor Company.



<sup>\*\*</sup> Front-Drive Unit (FDU) is an independent suspension system for front drive axies in four-wheel drive Ford sport utility vehicles.



	_	
_	_	•
< 1	ΜΑΝ	Δ:



### **Safety Information**



### WARNING

FAILURE TO FOLLOW THESE INSTRUCTIONS COULD AFFECT VEHICLE
PERFORMANCE AND/OR SAFETY AND RESULT IN PERSONAL INJURY OR DEATH.

Do not convert or alter Spicer axles except in accordance with vehicle manufacturer's instructions.

- Spicer axles are designed to meet OEM vehicle manufacturer's design and performance specifications.
- Improper conversion or alteration of these axles can damage the axles and/or other vehicle systems.
- Contact the OEM manufacturer for specific directions and guidelines.

Do not change axle gear ratios on vehicles with anti-lock braking systems except in accordance with the vehicle manufacturer's instructions.

- Vehicles with anti-lock braking systems may utilize sensors and tone rings within the axle housings to ensure the functioning of the anti-lock brakes.
- Improperly changing the axle ratios may defeat the anti-lock braking system.
- If changing axle ratios will require changing the location of the tone ring on the ring gear flange relative to the location of the sensor in the axle housing, contact the OEM manufacturer for specific directions and guidelines.

Do not reuse or substitute ring gear bolts.

- If you reuse a ring gear bolt or substitute an inferior quality bolt, the bolt may loosen or back out of its threaded hole, causing
  severe damage to the axle gears and other components and possibly resulting in a sudden "locking up" of the axle and loss of
  control of the vehicle.
- Always use new bolts specifically recommended for the application and install bolts using proper tools and torquing to the proper specifications.



### CAUTION

DO NOT SUBSTITUTE PARTS NOT OF SPICER QUALITY.

Spicer axles are designed for each model vehicle, and manufactured and tested for safety and best performance. Replacement
parts from other manufacturers may not be made to Spicer's rigid quality standards. To be sure you're getting Spicer quality,
always use genuine Spicer parts.



THIS SYMBOL WARNS OF POSSIBLE PERSONAL INJURY.

### **Table of Contents**



HOW TO USE THIS Catalog	ك
General Information	(
Dana M190 Axle	10-11
Dana M210 Axle	12-13
Dana M220 Axle	14-16
Part Number Index	



### **How To Use This Catalog**

This catalog contains applications and part listings for front and rear axles that fit Ford Bronco vehicles from model years 2021 and newer.

### PARTS LISTING AND EXPLODED VIEW

- This section contains an exploded view of the axle and lists all the part numbers for those parts illustrated.
- The parts that do not have a common part number have a footnote reference indicating where to find the correct part number for each Bill of Material.

### DANA SAMPLE: PART LISTING

Item	Part#	Description	Notes
1	N/A	FDU Housing	Contact Vehicle Manufacturer
2	(1)	Differential Case Assembly and Gear Set	Welded Ring Gear Assembly
-	10267425	Differential Rebuild Kit (Standard Install)	Inc. 3, 7, 8, 10, 12, 13 (Does not include Pinion Oil Seal)
-	10267426	Differential Rebuild Kit (Master Overhaul)	Inc. 3, 7, 8, 9, 10, 11, 12, 13, 14 (Does not include Pinion Oil Seal)
-	70-31414-10	Reinzosil RTV Sealant	Included in Differential Rebuild Kits

### **BILL OF MATERIAL TABLE**

- This section contains vehicle applications listed in order by year.
- Included in the table are the major kits and assemblies for each Bill of Material number.

### DANA SAMPLE: BILL OF MATERIALS

	Axle				Axle Kits		
BOM Diff Type	Ratio	Diff Case Assembly	Ring and Pinion	Diff Cose Assembly	Standard	Master	
DOW	Dili iype	nauo	and Gear Set	Gearset	Diff Case Assembly	Install Kit	Overhaul Kit
10149850	Open/Std	3.73	10127702	(4)	(4)	10267425	10267426
10149852	Open/Std	4.27	10130627	(4)	(4)	10267425	10267426
10103908	Open/Std	4.46	10130628	(4)	(4)	10267425	10267426

### **VARIABLE PARTS TABLE**

• This section contains the individual part numbers that vary by Bill of Material number for a given model.

### DANA SAMPLE: VARIABLE PARTS

		Bill of Material			
Item	Description	10149850	10103908	10149852	10141660
2	Differential Case Assembly and Gear Set	10127702	10130628	10130627	10130628
19, 24	Axle Tube Assembly	(3)	(3)	(3)	(3)
21, 26	Intermediate Shaft	(3)	(3)	(3)	(3)
22	Intermediate Shaft Retainer Clip (Qty: 2)		-	2011108	2011108
23	Intermediate Shaft Splinned Collar	-	=	10098901	10098901

### Note:

Additional information on Spicer axles can be found in our General Information catalog number XGI.

### THE XGI CATALOG CONTAINS THE FOLLOWING SECTIONS:

- Bill of Material Numerical Listing
- Ring and Pinion Kits
- Differential Case Assembly Kits
- Axle Shaft Dimension and Components



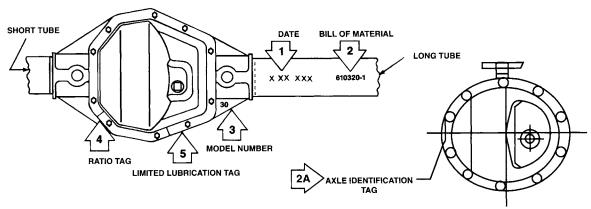
### **General Information**

### **HOW TO IDENTIFY A SPICER AXLE**

- All Spicer Carrier Type axles are identified with a manufacturing date (1) and Bill of Material number (2) stamped on the right or left hand tube on driving axles.
- The Bill of Material (BOM) number may also be found on the carrier in some models as shown in illustration (2A).
- For independent front suspension (IFS) axles, the BOM number may be located at one of three locations:
  - 1) A vertically-positioned tag near the center of the right hand side support arm
  - 2) Stamped into the left hand side support arm (opposite end of the camber adjuster)
  - 3) Stamped into the "nose end" of the axle carrier

The location of the information will depend on the manufacturing date of the axle.

- The axle model number will be cast into one of the webs as shown (3), or it can be on the nose.
- Each axle contains a gear ratio tag (4), and if the axle is equipped with a limited slip differential, it will have a tag specifying the type of limited slip lubricant to be used (5).
- Refer to the appropriate model number section for parts identification and a breakdown of the Bill of Material.



### **HOW TO CHANGE GEAR RATIOS**

- To increase or decrease a gear ratio, there are certain steps that must be taken.
- The differential case depends upon the ratio desired.
- For each axle model, there is a high-ratio and a low-ratio case as illustrated on the below:

Axle Model	Low-Ratio Case	High-Ratio Case
Model 27	3.73 and Down	3.92 and Up
Model 28	3.45 and Down	3.73 and Up
Model 28 IFS Aerostar	2.27, 3.73	_
Model 30	3.55 and Down	3.73 and Up
Model 35	2.35 only	_
Model 35	2.73 - 3.31	3.54 and Up
Model 36 ICA	2.73 and Down	3.07 and Up
Model 44	3.73 and Down	3.92 and Up
Model 44 ICA (1984 and earlier)	3.73 and Down	3.92 and Up

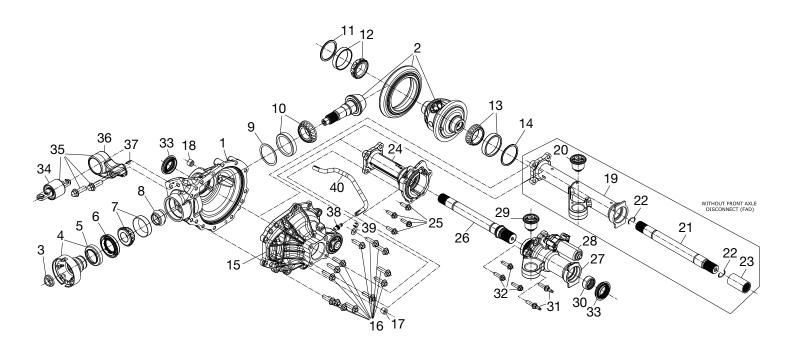
Axle Model	Low-Ratio Case	High-Ratio Case
Model 44 ICA (1985 and later)	2.87 and Down	3.07 and Up
Model 50	4.10 and Down	_
Model 60	4.10 and Down	4.56 and Up
Model 61 Semi-Float	3.00 and 3.07 only	_
Model 61 Full-Float	3.31 and Down	3.54 and Up
Model 70	4.10 and Down	4.56 and Up
Model 70-3HD	3.42 and Down	3.73 and Up
Model 70-2UA	3.07 only	_
Model 80	3.73 and Down	4.10 and Up

### **EXAMPLE**

- If you have a model 44 rear axle with a 3.54 ratio and wish to change to a 3.73 ratio, you change only the ring gear and pinion assembly.
- If you change the ratio to a 4.09, you must change to a high-ratio case in addition to changing the ring gear and pinion.
- The application section will show you what case to use.
- When the vehicle is equipped with both front and rear driving axles, the gear ratios must be the same in both axles.
- The drive gear screws are self-locking and must be replaced with new screws each time they are removed.



### DANA M190 AXLE / DANA 35™ ADVANTEK® FDU



### DANA M190 AXLE: BILL OF MATERIALS

	Axle				Axle Kits		
вом	Diff Type	Ratio	Diff Case Assembly and Gear Set	Ring and Pinion Gearset	Diff Case Assembly	Standard Install Kit	Master Overhaul Kit
10149850	Open/Std	3.73	10127702	(4)	(4)	10267425	10267426
10149852	Open/Std	4.27	10130627	(4)	(4)	10267425	10267426
10103908	Open/Std	4.46	10130628	(4)	(4)	10267425	10267426
10141660	Open/Std	4.46	10130628	(4)	(4)	10267425	10267426
	(1) See "Bill o	of Mater	ial Table," (2) See "Varia	ble Parts Table," (3) Con	tact Vehicle Manufacturer	, (4) Not Sold Sep	arately

### **DANA M190 AXLE: VARIABLE PARTS**

		Bill of Material			
Item	Description	10149850	10103908	10149852	10141660
2	Differential Case Assembly and Gear Set	10127702	10130628	10130627	10130628
19, 24	Axle Tube Assembly	(3)	(3)	(3)	(3)
21, 26	Intermediate Shaft	(3)	(3)	(3)	(3)
22	Intermediate Shaft Retainer Clip (Qty: 2)	-	-	2011108	2011108
23	Intermediate Shaft Splinned Collar	-	-	10098901	10098901
27	FAD Housing	(3)	(3)	-	-
28	FAD Motor Assembly	(3)	(3)	-	-
31	FAD Mounting Stud (Qty: 2)	10109533	10109533	-	-
32	FAD Mounting Bolt (Qty: 3)	10103910	10103910	-	-
	(1) See "Bill of Material Table," (2) See "Variable Pa	arts Table," (3) Contac	t Vehicle Manufactu	rer, (4) Not Sold Sep	parately



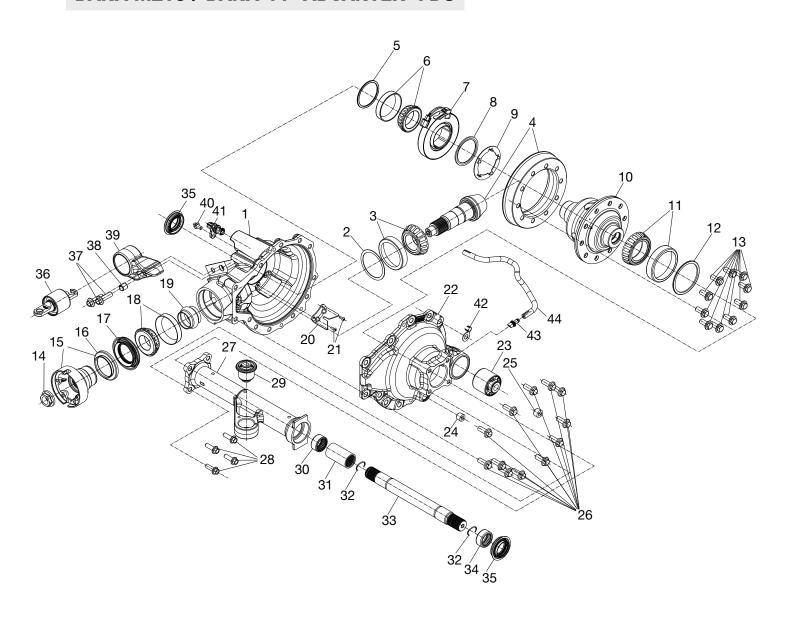


### **DANA M190 AXLE: PART LISTING**

Item	Part #	Description	Notes
1	(3)	FDU Housing	
2	(1)	Differential Case Assembly and Gear Set	Welded Ring Gear Assembly
-	10267425	Differential Rebuild Kit (Standard Install)	Inc. 3, 7, 8, 10, 12, 13 (Does not include Pinion Oil Seal)
-	10267426	Differential Rebuild Kit (Master Overhaul)	Inc. 3, 7, 8, 9, 10, 11, 12, 13, 14 (Does not include Pinion Oil Seal)
-		Reinzosil RTV Sealant	Included in Differential Rebuild Kits
-	10141401	Gear Marking Compound and Brush Kit	Included in Differential Rebuild Kits
3	2009624	Differential Pinion Gear Nut	
4	10130902	Differential Pinion Flange Assembly	
5	10032791	Differential Pinion Oil Deflector (Slinger)	
6	(3)	Differential Pinion Oil Seal	
7	10275972	Differential Pinion Bearing (Tail)	
8	2008720	Differential Crush Sleeve (Pinion Bearing Collapsible Spacer)	
9	10040465	Differential Pinion Bearing Shim Kit	
10	10124834	Differential Pinion Bearing (Head)	
-	10040466	Differential Carrier Bearing Shim Kit	Inc. 11 and 14
11	(4)	Differential Carrier Bearing Shim Kit (Flange Side)	
12	10275975	Differential Carrier Bearing (Flange Side)	
13	10184895	Differential Carrier Bearing (Button Side)	
14	(4)	Differential Carrier Bearing Shim Kit (Button Side)	
15	(3)	FDU Cover	
16	55192-4	FDU Housing Bolt Set	Requires Qty: 1
17	2001762	Differential Drain Plug	
18	43180-5	Differential Carrier Fill Plug	
19	(2)	Axle Tube Assembly	
20	10101510	Axle Shaft Housing Bushing	
21	(2)	Intermediate Shaft	
22	(2)	Intermediate Shaft Retainer Clip	Requires Qty: 2
23	(2)	Intermediate Shaft Splinned Collar	rioquilos aty. 2
24	2)	Axle Tube Assembly	
25	54827-5	Axle Shaft Housing Bolt	Requires Qty: 4
		Intermediate Shaft	riequires (cty. 4
26	(2)		
27	(2)	FAD Motor Accombly	
28	(2)	FAD Motor Assembly	
29	10101510	Axle Shaft Housing Bushing	
30	566111	Intermediate Shaft Bearing	Describes Oh v O
31	(2)	FAD Mounting Stud	Requires Qty: 2
32	(2)	FAD Mounting Bolt	Requires Qty: 3
33	(3)	Axle Shaft Oil Seal	Requires Qty: 2
34	(3)	FDU Housing Bushing	
35	(3)	FDU Housing Bracket Assembly	
36	(3)	FDU Housing Bracket	
37	(3)	FDU Housing Bracket Alignment Pin	
38	10118694	Axle Vent Fitting	
39	(3)	Axle Vent Hose Clip	
40	(3)	Axle Vent Hose	
	(1) See "Bi	Il of Material Table," (2) See "Variable Parts Table," (	3) Contact Vehicle Manufacturer, (4) Not Sold Separately



### DANA M210 / DANA 44™ ADVANTEK® FDU



### DANA M210 AXLE: BILL OF MATERIALS

	Axle					
вом	Diff Type	Ratio	Ring and Pinion Gearset	Diff Case Assembly	Standard Install Kit	Master Overhaul Kit
10139180	ELD	4.27	10104510	10157367	10267427	10267428
10139181	ELD	4.46	10099466	10157367	10267427	10267428
10139182	ELD	4.70	10099471	10157367	10267427	10267428
(1) See "Bill of Material Table," (2) See "Variable Parts Table," (3) Contact Vehicle Manufacturer, (4) Not Sold Separately						

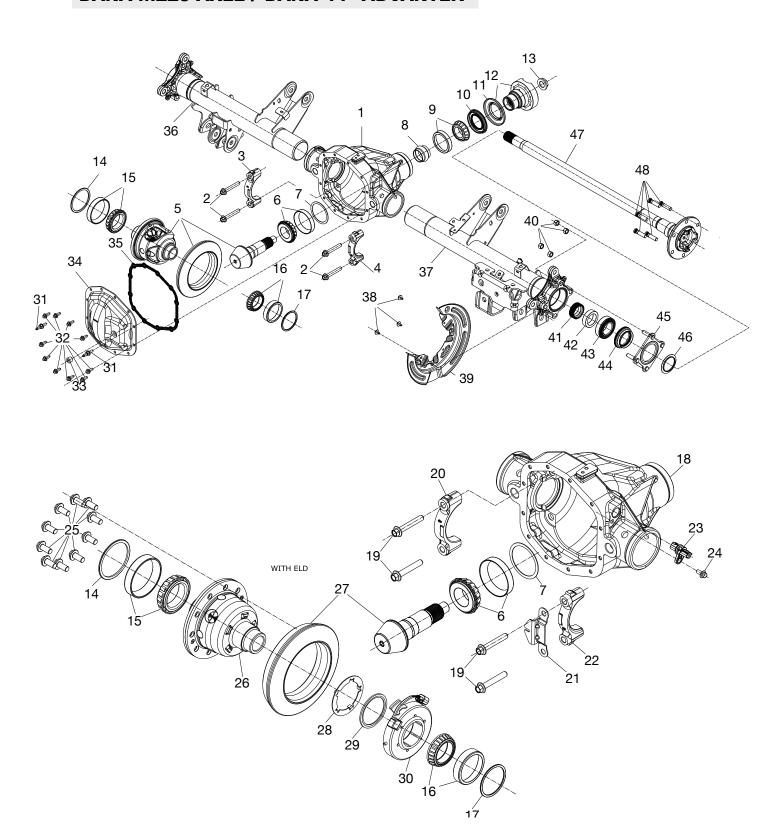


### **DANA M210 AXLE: PART LISTING**

Item	Part #	Description	Notes
1	(3)	FDU Housing	
-	10267427	Differential Rebuild Kit (Standard Install)	Inc. 3, 6, 11, 14, 18, 19 (Does not include Pinion Oil Seal)
-	10267428	Differential Rebuild Kit (Master Overhaul)	Inc. $2, 3, 5, 6, 11, 12, 13, 14, 18, 19$ (Does not include Pinion Oil Seal)
-	70-31414-10	Reinzosil RTV Sealant	Included in Differential Rebuild Kits
-	10141401	Gear Marking Compound and Brush Kit	Included in Differential Rebuild Kits
2	10040475	Differential Pinion Bearing Shim Kit	
3	10003987	Differential Pinion Bearing (Head)	
4	(1)	Differential Ring and Pinion Gearset	
-	10040476	Differential Carrier Bearing Shim Kit	Inc. 5 and 12
5	(4)	Differential Carrier Bearing Shim Kit (Flange Side)	
6	10184895	Differential Carrier Bearing (Flange Side)	
7	10137577	Differential ELD Solenoid	
8	10038787	Differential Solenoid Spacer	
9	10143206	Differential Solenoid Plate	
10	10157367	Differential Case Assembly	
11	10184893	Differential Carrier Bearing (Button Side)	
12	(4)	Differential Carrier Bearing Shim Kit (Button Side)	
13	10040464	Differential Ring Gear Bolt Set	Requires Qty: 1
14	2009625	Differential Pinion Gear Nut	
15	10082425	Differential Pinion Flange Assembly	
16	2017760	Differential Pinion Oil Deflector (Slinger)	
17	(3)	Differential Pinion Seal	
18	10124834	Differential Pinion Bearing (Tail)	
19	10064757	Differential Crush Sleeve (Pinion Bearing Collapsible	Spacer)
20	10156834	ELD Anti-Rotation Bracket	
21	2003359-3	ELD Anti-Rotation Bracket Bolt Set	Requires Qty: 1
22	(3)	FDU Cover	
23	(3)	FDU Cover Bushing	
24	2001762	Differential Drain Plug (Magnetic)	
25	43180-5	Differential Carrier Fill Plug	
26	55192-2	FDU Housing Bolt	Requires Qty: 12
27	(3)	Axle Tube Assembly	
28	54827-5	Axle Shaft Housing Bolt	Requires Qty: 4
29	10101510	Axle Shaft Housing Bushing	
30	10112736	Intermediate Shaft Bearing (Inner)	
31	10098901	<b>3</b> , ,	
32	2011108	Intermediate Shaft Retainer Clip	Requires Qty: 2
33	(3)	Intermediate Shaft	Tioquitoo diy. E
34	566111	Intermediate Shaft Bearing (Outer)	
35	(3)	Axle Shaft Oil Seal	Requires Qty: 2
36	(3)	FDU Housing Bushing	rioquitos Qty. 2
37	55192-4	FDU Mounting Bracket Bolt	Requires Qty: 2
38	2010330	FDU Mounting Bracket Bolt Spacer	Hoguiloo ety. 2
39		FDU Housing Bracket FDU Housing Bracket	
	(3)	ELD Electrical Connector Bracket Bolt	
40	10039789		
41	2023094	ELD Electrical Connector	
42	(3)	Axle Vent Hose Clip	
43	10118694	Axle Vent Fitting	
44	(3)	Axle Vent Hose	) Contact Vehicle Manufacturer, (4) Not Sold Separately



### DANA M220 AXLE / DANA $44^{\text{\tiny TM}}$ ADVANTEK®







### **DANA M220 AXLE: PART LISTING**

Item	Part#	Description	Notes
1	(2)	Differential Carrier	
2	(4)	Differential Carrier Bearing Cap Bolt	Requires Qty: 4
3	(4)	Differential Carrier Bearing Cap	•
4	(4)	Differential Carrier Bearing Cap	
5	(1)	Differential Case Assembly and Gear Set	Welded Ring Gear Assembly
-	10267429	Differential Rebuild Kit (Standard Install)	Inc. 6, 8, 9, 10, 13, 15, 16
-	10267430	Differential Rebuild Kit (Master Overhaul)	Inc. 6, 7, 8, 9, 10, 13, 14, 15, 16, 17, 25
-		Reinzosil RTV Sealant	Included in Differential Rebuild Kits
-	10141401	Gear Marking Compound and Brush Kit	Included in Differential Rebuild Kits
6	10003987	Differential Pinion Bearing (Head)	
7	10040475	Differential Pinion Bearing Shim Kit	
8	10064757	Differential Crush Sleeve	(Pinion Bearing Collapsible Spacer)
9	10124834	Differential Pinion Bearing (Tail)	(
10	10039487	Differential Pinion Oil Seal	
11	10050141	Differential Pinion Oil Deflector (Slinger)	
12	10215032	Differential Pinion Flange Assembly	
13	2009625	Differential Pinion Gear Nut	
-	10040476	Differential Carrier Bearing Shim Kit	Inc. 14 and 17
14	(4)	Differential Carrier Bearing Shim Kit (Button Side)	
15	10184893	Differential Carrier Bearing (Button Side)	
16	10275976	Differential Carrier Bearing (Flange Side)	
17	(4)	Differential Carrier Bearing Shim Kit (Flange Side)	
18	(2)	Differential Carrier	
19	(4)	Differential Carrier Bearing Cap Bolt	Requires Qty: 4
20	(4)	Differential Carrier Bearing Cap	noquiros aty. 1
21	(2)	ELD Anti-Rotation Bracket	
22	(4)	Differential Carrier Bearing Cap	
23	(2)	ELD Electrical Connector	
24	(2)	ELD Electrical Connector Bolt	
25	(2)	Differential Ring Gear Bolt	Requires Qty: 10
26	(1)	Differential Case Assembly	noquilos alyr to
27	(1)	Differential Ring & Pinion Gearset	
28	(2)	Differential Solenoid Plate	
29	(2)	Differential Solenoid Spacer	
30	(2)	ELD Solenoid	
31	10049804	Differential Cover Stud	Requires Qty: 2
32	10050881	Differential Cover Bolt	Requires Qty: 10
33	2001762	Differential Drain Plug	noquilos aty. 10
34	(3)	Differential Cover	
35	10058069	Differential Cover Gasket	
36	(4)	Axle Tube Assembly	
37	(4)	Axle Tube Assembly	
38	10176806	Dust Shield Mounting Kit	Requires Qty: 1 per wheel end
39	(3)	Brake Dust Shield	- 4 my F-:ou one
40	2004922	Axle Shaft Seal Retainer Nut	Requires Qty: 4 per wheel end
41	10032377	ABS Wheel Speed Sensor Tone Ring	- 4 my F-:or one
42	10052576	Axle Shaft Bearing Retainer	
43	10087279	Axle Shaft Bearing	
44	10026762	Axle Shaft Seal	
45	10020702	Axle Shaft Seal Retainer Assembly	
46	2007852	Axle Shaft Oil Slinger	
47	(2)	Axle Shaft	
48	10011092	Wheel Stud Set	Requires Qty: 1
			3) Contact Vehicle Manufacturer, (4) Not Sold Separately



### **DANA M220 AXLE: BILL OF MATERIALS**

Axle			Axle Kits				
вом	Diff Type	Ratio	Diff Case Assembly and Gear Set	Ring and Pinion Gearset	Diff Case Assembly	Standard Install Kit	Master Overhaul Kit
10098621	Open/Std	3.73	10150417	(4)	(4)	10267429	10267430
10098625	Open/Std	4.46	10150418	(4)	(4)	10267429	10267430
10098624	ELD	4.27	-	10145085	10039946	10267429	10267430
10098626	ELD	4.46	=.	10145092	10039946	10267429	10267430
10098627	ELD	4.70	-	10145106	10039946	10267429	10267430
(1) See "Bill of Material Table," (2) See "Variable Parts Table," (3) Contact Vehicle Manufacturer, (4) Not Sold Separately							

### **DANA M220 AXLE: VARIABLE PARTS**

Item	Description	10098621	10098625	10098624	10098626	10098627
1	Differential Carrier	(3)	(3)	(3)	(3)	(3)
21	ELD Anti-Rotation Bracket	-	-	10119617	10119617	10119617
23	<b>ELD Electrical Connector</b>	-	-	2023094	2023094	2023094
24	<b>ELD Electrical Connector Bolt</b>	-	-	2012347-1	2012347-1	2012347-1
25	Differential Ring Gear Bolt	-	-	10008806	10008806	10008806
26	Differential Case Assembly	-	-	10039946	10039946	10039946
28	Differential Solenoid Plate	-	-	10143206	10143206	10143206
29	Differential Solenoid Spacer	-	-	10038787	10038787	10038787
30	ELD Solenoid	-	-	10102021	10102021	10102021
47	Axle Shaft	(3)	(3)	(3)	(3)	(3)
(1) See "Bill of Material Table," (2) See "Variable Parts Table," (3) Contact Vehicle Manufacturer, (4) Not Sold Separately						parately

### **Part Number Index**





43180-511,13	1009946612
54827-511,13	1009947112
55192-213	1010151011,13
55192-411.13	1010202116
56611111,13	1010390810
30011111,13	1010330010
1000398713,15	1010391010
•	
1000880616	1010451012
1001109215	1010953310
1002676215	1011273613
1003237715	1011869411,13
1003279111	1011961716
1003457315	1012483411,13,15
1003878713,16	1012770210
1003948715	1013062710
1003978913	1013062810
1003994616	1013090211
1004046413	1013757713
1004046511	1013918012
1004046611	1013918112
1004047513,15	1013918212
-, -	
1004047613,15	1014140111,13,15
1004980415	1014166010
1005014115	1014320613,16
1005088115	1014508516
1005255615	1014509216
1000200010	1014003210
1005806915	1014510616
1006475713,15	1014985010
1008242513	1014985210
1008727915	1015041716
1009862116	1015041816
1009862416	1015683413
1009862516	1015736712,13
1009862616	1017680615
1009862716	1018489313,15
1009890110,13	1018489511,13

10215032	15
10267425	
10267426	
10267427	12,13
10267428	12,13
10267429	
10267430	
10275972	
10275975	
10275976	15
20017621	
2003359-3	
2004922	
2007852	
2008720	11
000004	
2009624	
2009625	
2010330	
2011108	
2012347-1	16
2017760	19
2023094	
70-31414-101	
/U-31414-1UI	1,13,13

Product Information: SpicerParts.com | E-Catalog and parts locator: DanaAftermarket.com

SpicerParts.com/Bronco

Dana Aftermarket Group
PO Box 1000 Maumee, Ohio 43537
Warehouse Distributors: 1.800.621.8084
OE Dealers: 1.877.777.5360

Follow SpicerParts **f y o** 

